

### **Presents:**

# Atlanta Industrial Market Second Quarter 2022



## **The Atlanta Distribution Market**





## **The Atlanta Industrial Market**



➤ PinPoint<sup>sm</sup> Technology

Custom designed
Inventory every quarter

### 10 Regions

(distribution & service)

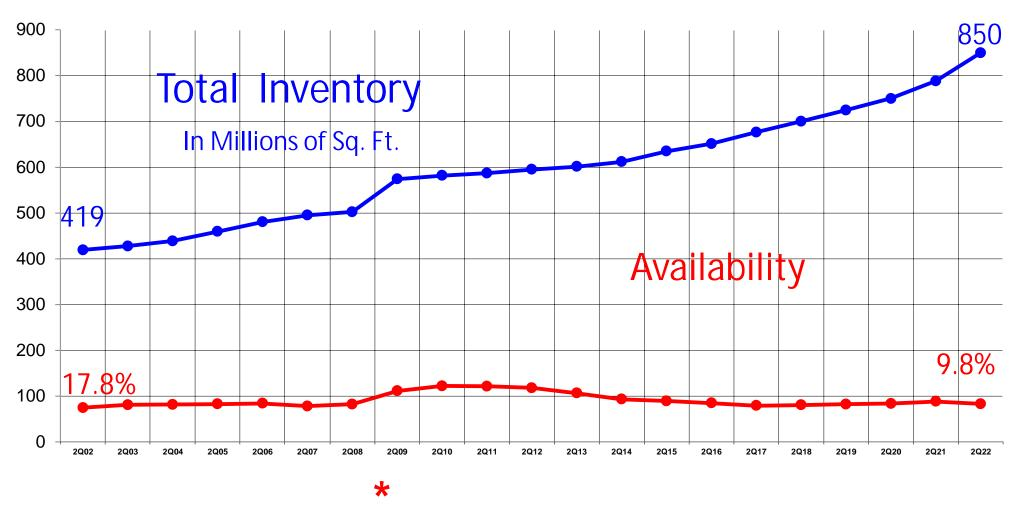
- > 877 million sq. ft.
- > 15,820 buildings
- > 27,508 businesses

Source data compiled from PinPoint<sup>sm</sup>, a proprietary database owned by King Industrial Realty, Inc. Every effort has been made to provide accurate information, but no liability is assumed for errors and omissions.

# Distribution Inventory



2002-2022



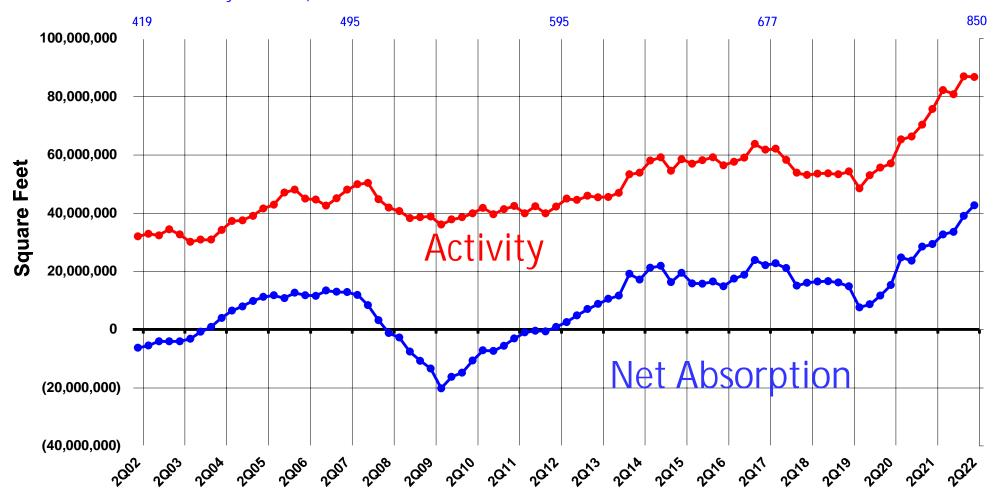
<sup>\*</sup> Analysis expanded to include 8 additional counties.

# **Absorption & Activity**



2002-2022

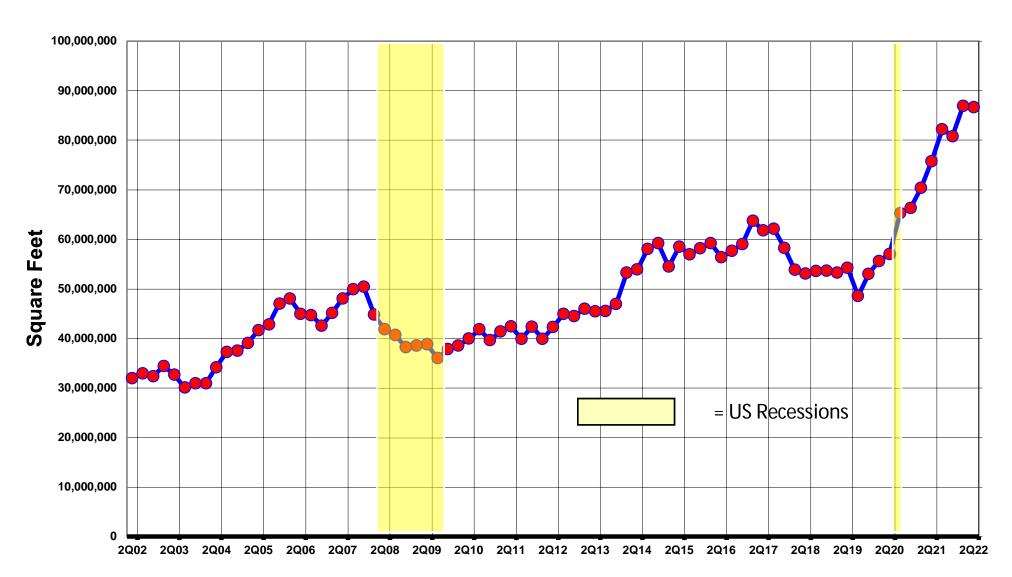
#### Total Inventory - Million Square Feet



#### Numbers represent four rolling quarters.

# **Activity** 2002-2022

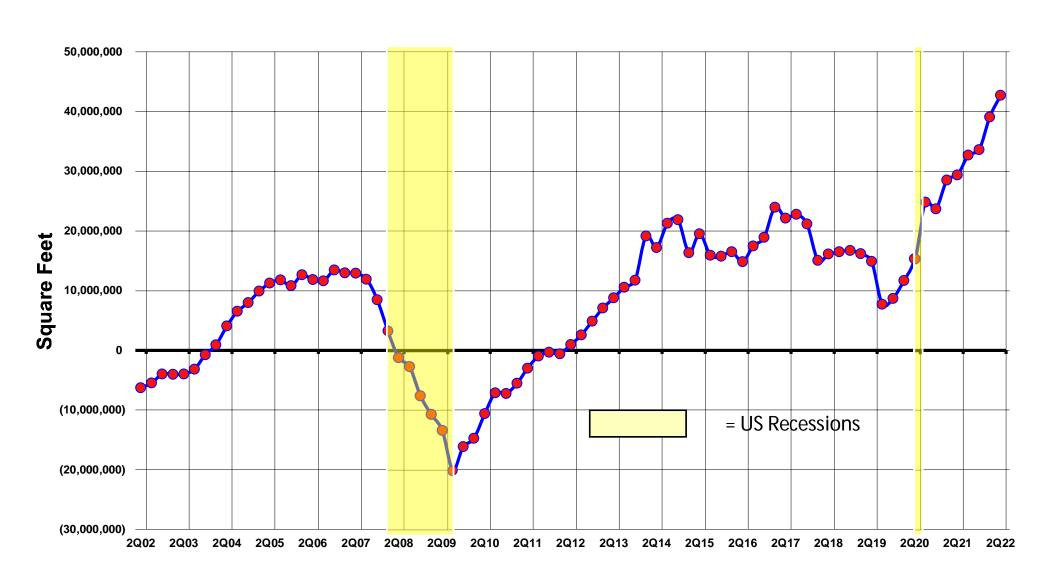




### Numbers represent four rolling quarters.

# Absorption 2002-2022





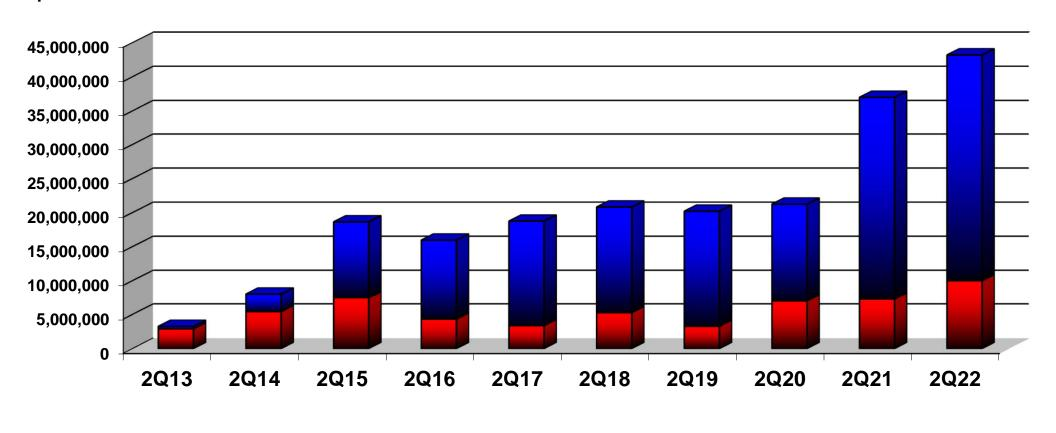
### Numbers represent four rolling quarters.

## **New Construction**





### **Square Feet**

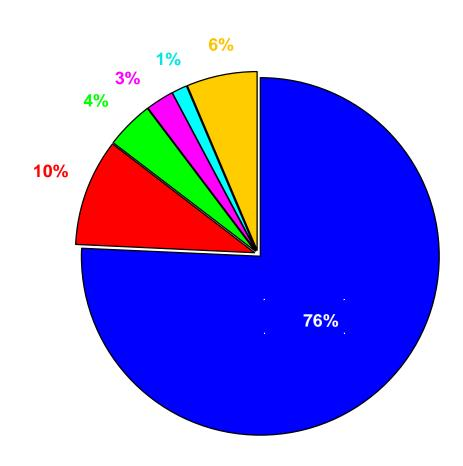


■ Build-to-suit ■ Spec Construction

#### Numbers represent four rolling quarters.

# **Deals Completed**





- Under 19,999 SF 2,067 Deals
- 20,000-39,999 SF 264 Deals
- 40,000-59,999 SF
- ■60,000-79,999 SF
  - 69 Deals
- ■80,000-99,999 SF
  - 38 Deals
- □ 100,000 & up

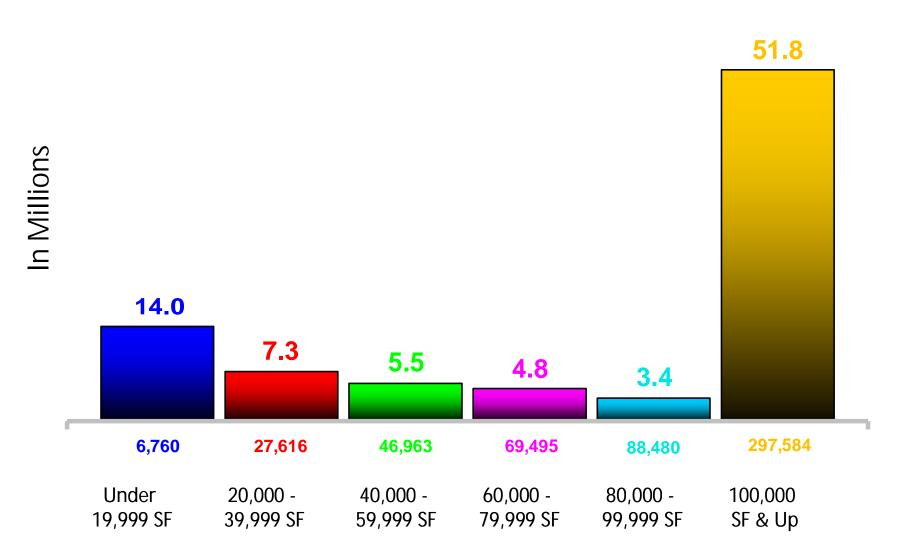
174 Deals

TOTAL # of DEALS: **2,730** 

#### Numbers represent four rolling quarters.

# **Square Feet Leased**





### Numbers represent four rolling quarters.

# Square Feet Leased 100,000 +



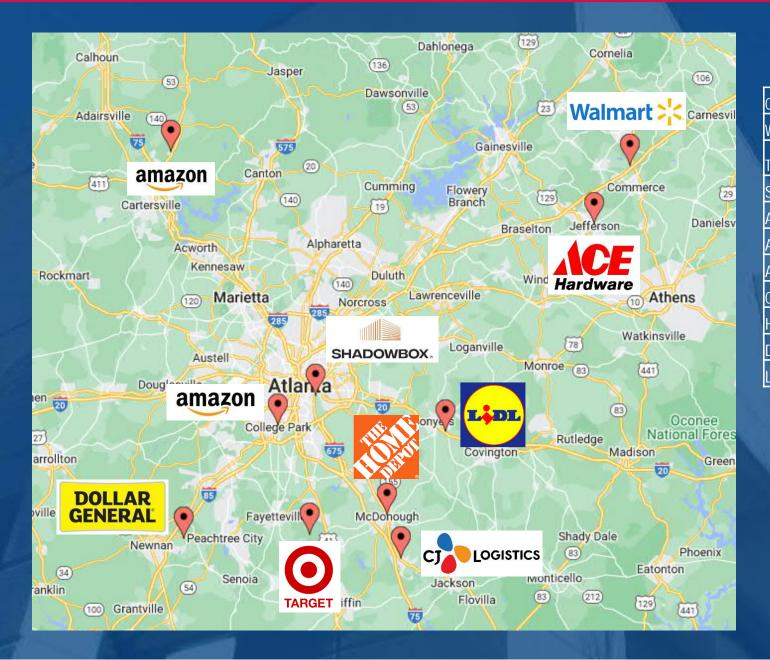


### Numbers represent four rolling quarters.

## Largest Deals as of 2Q22



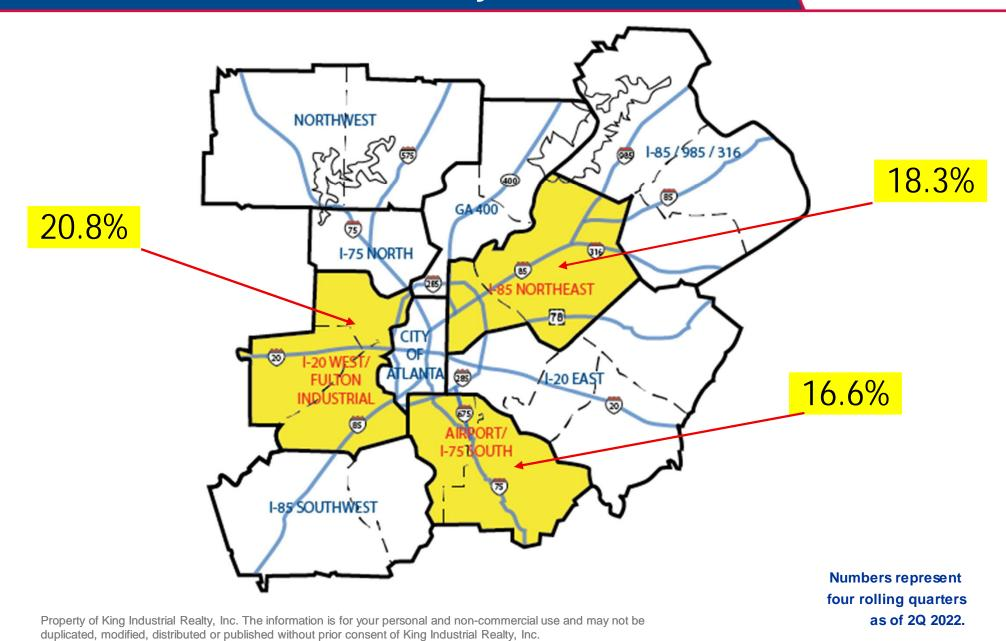




Company	Sq. Ft.
Wal-mart	1,550,000
Target Corp.	1,300,000
Shadowbox Studios	1,200,000
Amazon	1,150,000
Ace Hardware	1,117,800
Amazon	1,108,990
CJ Logistics America	1,099,993
Home Depot	1,001,700
Dollar General Distribution	1,001,000
_idI, USA, LLC	925,000

# Distribution Hot Markets 2022 Activity

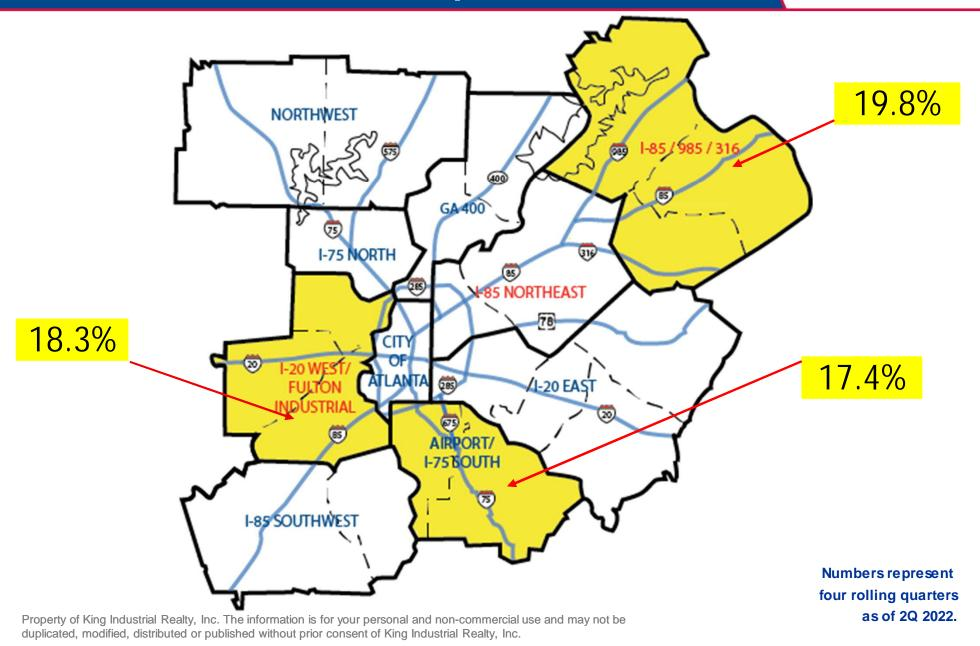




### **Distribution Hot Markets**







## Conclusion



### TITLE

- Activity for 4 rolling quarters was the second highest ever seen with 86.7 million sf for 2Q22
  - Net absorption broke last quarter's record for 4 rolling quarters with 42.7 million sf
- New construction was 11.5 million sf for 2Q22, with the 4 rolling quarters being the third highest with 43.2 million sf. 77% Spec, 23% BTS
- Availability rate fell 0.1% down to 9.8% a record low despite all the new construction.
- Almost 200 million square feet of new construction over the last 8 years; availability rate dropped from 15.2% to 9.8% in the same time period
  - Available sublease space fell to 5.5% this quarter
- US jobs created during the 2<sup>nd</sup> quarter totaled 1,190,000 (428K April, 390K May & 372K June).
- Unemployment rates Atlanta 2.4% ↓, Georgia 3.0% ↓, US 3.6% (% as of April for Atlanta, June for Georgia & US from the Bureau of Labor Statistics)
- US Manufacturing index: 55.4 April, 56.1 May & 52.7 June (from Trading Economics)

### **Contact Information**



Please Contact:

Sim Doughtie, President, CCIM, SIOR, MCR, SLCR

Direct / Fax: 404-942-2002

Mobile: 404-281-9487

SDoughtie@KingIndustrial.com

## King Industrial Realty / CORFAC International

Industrial, Commercial & Investment www.kingindustrial.com

### King's convenient locations:

Atlanta Office 1920 Monroe Drive Atlanta, GA 30324 Tel / Fax: 404-942-2000

McDonough Office 12 North Zack Hinton Pkwy, Suite 300D McDonough, GA 30253 Tel / Fax: 404.942.2000 Buford Office 4295 Hamilton Mill Road, Suite 100 Buford, GA 30518 Tel / Fax: 404-942-2000

Northwest Office 3375 Chastain Gardens Drive, Suite 140 Kennesaw, GA 30144 Tel / Fax: 404-942-2000 Loganville Office 7718-B Hampton Place Loganville, GA 30052 Tel / Fax: 404-942-2000

Southwest Atlanta Office 210 The Bluffs, Suite B Austell, GA 30168 Tel / Fax: 404-942-2000

"Converting Market Knowledge to Client Advantage."